

EuroCO Natural louvred ventilator

EuroCO is a natural louvred ventilator that is available in a wide range of sizes, louvre options and control options. EuroCO has been exhaustively tested and certified to EN 12101-2: 2003 in accredited third party test laboratories and is CE marked. It is well suited to most industrial and commercial buildings and can provide both day to day and smoke ventilation, as well as permit the entry of natural daylight if fitted with glass or polycarbonate blades.

EuroCO can be installed at any angle, and can provide either low level inlet or high level extract. EuroCO is also often used as a termination piece for ducting systems, extract fans or air handling systems. EuroCO has a wide range of available options, and is low in maintenance. If a louvred ventilator is required with a higher specification with regards to thermal insulation and air tightness, the Colt Airlite ventilator will provide this. There are many other ventilators in the Colt range to suit your application.



EuroCO as termination piece above a fan (guard removed)





VENTILATOR OPTIONS

EuroCO is available up to 2326mm throat width x 3498mm throat length. Louvres are either of aluminium, polycarbonate or glass. Optional accessories include bird, insect and burglar guards.

Not all options will be available on every unit size. For further deails, please contact us.

INSTALLATION

EuroCO can be installed at any angle. Bases are of durable aluminium and are customised to suit the installation into either curtain walling, glazing or prepared openings.

Please visit our web page for typical installation details.

OPERATION AND CONTROLS

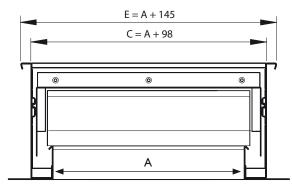
EuroCO is classed as a dual purpose ventilator, providing both day to day and smoke control ventilation. Either pneumatic, electric or hand controls operate the ventilator.

TESTING

EuroCO has been rigorously tested in third party laboratories. See page 4 for further details.



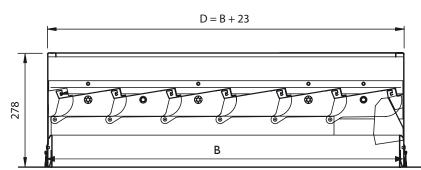
DIMENSIONS*



		Throat width dimension A (mm)	Body width dimension C A + 98(mm)
	06	426	524
	07	576	674
WIDTH CODE	09	726	824
	10	876	974
	12	1026	1124
	13	1176	1274
	15	1326	1424
	16	1476	1574
	18	1626	1724
	21	1926	2024
	22	2000	2098
	23	2126	2224
	25	2326	2424

*There are some restrictions on the maximum size of the ventilator if glass louvres are used. Colt can advise on this.

** Flange widths and lengths are variable and need to be clarified in each instance. For the minimum dimensions of these, add 140mm to the throat width and 140mm to the throat length.



		Thursday	Pody longth				
		Throat length dimension B	Body length dimension D				
		(mm)	B + 23(mm)**				
	10	705	728				
	11	838	861				
	13	971	994				
	14	1104	1127				
	15	1237	1260				
	17	1370	1393				
	18	1503	1526				
ш	19	1636	1659				
LENGTH CODE	21	1769	1792				
	22	1902	1925				
	23	2035	2058				
	25	2168	2191				
	26	2301	2324				
Ξ.	27	2434	2457				
	29	2567	2590				
	30	2700	2723				
	31	2833	2856				
	32	2966	2989				
	34	3099	3122				
	35	3232	3255				
	36	3365	3388				
	38	3498	3521				

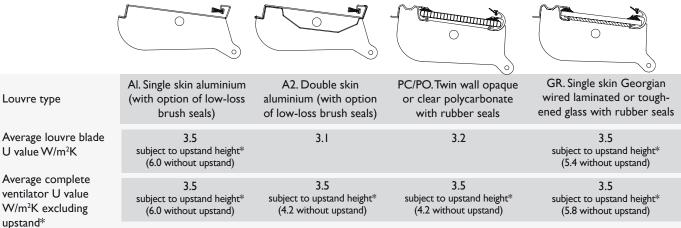
EUROCO AERODYNAMIC PERFORMANCE

A = Measured throat area, $Av - m^2$

B = Aerodynamic free area, Aa (AvCv) - m^2

B = Aerodynamic free area, Aa (AvCv) - m ² WIDTH CODE														
		06	07	09	10	12	13	15	16	18	21	22	23	25
10	А	0.30	0.41	0.51	0.62	0.72	0.83	0.93	1.04	1.15	1.36	1.41	1.50	1.64
	В	0.21	0.28	0.36	0.40	0.47	0.54	0.61	0.65	0.71	0.84	0.86	0.91	1.00
П	А	0.36	0.48	0.61	0.73	0.86	0.99	1.11	1.24	1.36	1.61	1.68	1.78	1.95
	В	0.25	0.34	0.43	0.48	0.56	0.64	0.72	0.77	0.84	1.00	1.02	1.09	1.19
13	А	0.41	0.56	0.70	0.85	1.00	1.14	1.29	1.43	1.58	1.87	1.94	2.06	2.26
	В	0.29	0.39	0.49	0.55	0.65	0.74	0.84	0.89	0.98	1.16	1.18	1.26	1.38
14	А	0.47	0.64	0.80	0.97	1.13	1.30	1.46	1.63	1.80	2.13	2.21	2.35	2.57
	В	0.33	0.45	0.52	0.63	0.74	0.84	0.95	1.01	1.11	1.32	1.35	1.43	1.57
15	А	0.53	0.71	0.90	1.08	1.27	1.45	1.64	1.83	2.01	2.38	2.47	2.63	2.88
	В	0.37	0.50	0.58	0.70	0.82	0.95	1.07	1.13	1.25	1.48	1.51	1.60	1.76
17	A	0.58	0.79	0.99	1.20	1.41	1.61	1.82	2.02	2.23	2.64	2.74	2.91	3.19
	В	0.41	0.55	0.65	0.78	0.91	1.05	1.18	1.25	1.38	1.64	1.67	1.78	1.94
18	A	0.64	0.87	1.09	1.32	1.54	1.77	1.99	2.22	2.44	2.89	3.01	3.20	3.50
	В	0.45	0.61	0.71	0.86	1.00	1.15	1.30	1.38	1.52	1.79	1.83	1.95	2.13
19	A	0.70	0.94	1.19	1.43	1.68	1.92	2.17	2.41	2.66	3.15	3.27	3.48	3.81
~ .	В	0.49	0.66	0.77	0.93	1.09	1.25	1.41	1.50	1.65	1.95	2.00	2.12	2.32
21	A	0.75	1.02	1.28	1.55	1.81	2.08	2.35	2.61	2.88	3.41	3.54	3.76	4.11
22	В	0.53	0.71	0.83	1.01	1.18	1.35	1.52	1.62	1.78	2.11	2.16	2.29	2.51
22		0.81	1.10	1.38	1.67	1.95	2.24	2.52	2.81	3.09	3.66	3.80	4.04	4.42
22	В	0.57	0.77	0.90	1.08	1.27	1.45	1.64	1.74	1.92	2.27	2.32	2.47	2.70
23	A	0.87	1.17 0.82	1.48	1.78	2.09 1.36	2.39	2.70 1.75	3.00	3.31 2.05	3.92	4.07	4.33	4.73 2.89
25	B A	0.61 0.92	1.25	0.96 1.57	1.16 1.90	2.22	1.56 2.55	2.87	1.86 3.20	3.53	2.43 4.18	2.48 4.34	2.64 4.61	5.04
25	B	0.92	0.87	1.57	1.90	1.45	1.66	1.87	1.98	2.19	2.59	2.64	2.81	3.04
26	A	0.83	1.33	1.67	2.02	2.36	2.71	3.05	3.40	3.74	4.43	4.60	4.89	5.35
20	B	0.98	0.93	1.07	1.31	1.53	1.76	1.98	2.11	2.32	2.75	2.81	2.98	3.33
27	A	1.04	1.40	1.77	2.13	2.50	2.86	2.23	3.59	3.96	4.69	7.87	5.17	5.66
21	В	0.73	0.98	1.15	1.39	1.62	1.86	2.10	2.23	2.45	2.91	2.97	3.16	3.45
29	A	1.09	1.48	1.86	2.25	2.63	3.02	3.40	3.79	4.17	4.94	5.13	5.46	5.97
	В	0.77	1.04	1.21	1.46	1.71	1.96	2.21	2.35	2.59	3.07	3.13	3.33	3.64
30	Ā	1.15	1.56	1.96	2.37	2.77	3.18	3.58	3.99	4.39	5.20	5.40	5.74	6.28
	В	0.81	1.09	1.27	1.54	1.80	2.06	2.33	2.47	2.72	3.22	3.29	3.50	3.83
31	Ā	1.21	1.63	2.06	2.48	2.91	3.33	3.76	4.18	4.61	5.46	5.67	6.02	6.59
	В	0.85	1.14	1.34	1.61	1.89	2.17	2.44	2.59	2.86	3.38	3.46	3.67	4.02
32	А	1.26	1.71	2.15	2.60	3.04	3.49	3.93	4.38	4.82	5.71	5.93	6.31	6.90
	В	0.88	1.20	1.40	1.69	1.98	2.27	2.56	2.71	2.99	3.54	3.62	3.85	4.21
34	А	1.32	1.79	2.25	2.71	3.18	3.64	4.11	4.57	5.04	5.97	6.20	6.59	7.21
	В	0.93	1.16	1.46	1.76	2.07	2.37	2.67	2.84	3.12	3.70	3.78	4.02	4.40
35	А	1.38	1.86	2.35	2.83	3.32	3.80	4.29	4.77	5.26	6.22	6.46	6.87	7.52
	В	0.97	1.21	1.53	1.84	2.16	2.47	2.79	2.96	3.26	3.86	3.94	4.19	4.59
36	А	1.43	1.94	2.44	2.95	3.45	3.96	4.46	4.97	5.47	6.48	6.73	7.15	7.83
	В	1.00	1.26	1.59	1.92	2.24	2.57	2.90	3.08	3.39	4.02	4.11	4.36	4.77
38	А	1.49	2.01	2.54	3.06	3.59	4.11	4.64	5.16	5.69	6.74	7.00	7.44	8.14
	В	1.04	1.31	1.65	1.99	2.33	2.67	3.01	3.20	3.53	4.18	4.27	4.54	4.96

LOUVRE TYPES - UVALUES & AIR PERMEABILITY



* In many cases a U value of at least 3.5 W/m² is required to meet the Building Regulations. This value can be achieved or surpassed if the ventilator is installed on an upstand which protrudes above the outer membrane of the roof. Colt can advise on this.

For a low-loss ventilator air permeability varies between 130 and 230m³/hr/m² at 50 Pa, depending on ventilator size.

LENGTH CODE

Average louvre blade

U value W/m^2K

ventilator U value W/m²K excluding upstand*

EUROCO VENTILATOR WEIGHTS (kg)

The controls options and louvre types affect the weight of the ventilator.

This table gives weights using aluminium louvres. Where other louvre types are used, the weight

of the related ventilator is available on request.

Add 5 kg for electric controls, 3 kg for pneumatic controls and 1 kg for manual controls.

		WIDTH CODE												
		06	07	09	10	12	13	15	16	18	21	22	23	25
	10	15	17	19	21	23	25	26	28	30	37	38	39	42
	Ш	17	19	21	23	25	27	29	33	36	40	42	43	46
	13	18	20	22	24	27	29	31	36	39	44	45	47	50
	14	19	22	24	26	29	31	33	39	42	47	49	51	54
	15	21	23	26	28	31	33	36	42	45	51	53	55	59
	17	22	25	27	30	33	35	38	45	48	54	56	59	63
	18	23	26	29	32	35	38	40	48	51	58	60	62	67
ш	19	25	28	31	34	37	40	43	51	55	62	64	66	71
COD	21	26	29	32	36	39	42	45	54	58	65	67	70	75
ŭ	22	27	31	34	37	41	44	47	57	61	69	71	74	79
	23	29	32	36	39	43	46	50	60	64	72	75	78	83
Ē	25	30	34	37	41	45	48	52	63	67	76	79	82	87
ÿ	26	31	35	39	43	47	51	54	66	70	79	82	86	92
LENGTH	27	33	37	41	45	49	53	57	69	73	83	85	89	96
_	29	34	38	42	47	51	55	59	72	77	87	90	93	100
	30	35	40	44	48	53	57	61	75	80	90	93	97	104
	31	37	41	46	50	55	59	64	78	83	94	97	101	108
	32	38	43	48	52	57	62	66	80	86	97	100	105	112
	34	40	44	49	54	59	64	69	83	89	101	104	109	116
	35	41	46	51	56	61	66	71	86	92	104	107	112	120
	36	42	47	53	58	63	68	73	89	96	108		116	125
	38	44	49	54	60	65	70	76	92	99	112	115	120	129

TESTING

EuroCO has been designed and rigorously tested by accredited third party test laboratories in accordance with EN 12101-2:2003 according to the following parameters

Parameter	Objective	Result
Opening against side wind of 10 m/s	Ventilator will open in a strong wind	Pass
Aerodynamic tests	Ventilator will perform as efficiently as specified. Tested with the above mentioned side wind	
Reliability or lifecycle	Ventilator will be reliable	l 1,000 open and close cycles, rated as a dual purpose ventilator
Snow	Ventilator will open and remain open under load	Varies according to size. EuroCO meets SL 250 over the complete range.
Wind suction load	When closed the ventilator has to withstand the negative (suction) pressure of the class.	Varies according to louvre type. EuroCO meets WL 1500 (1.5 kPa) with louvre blades wider than 1.5m, and WL 3000 (3.0 kPa) with louvre blades under 1.5m wide.
Low internal temperature	Ventilator will be reliable at low temperature	EuroCO will operate at temperatures of down to -25°C.
Resistance to heat	In a fire situation the ventilator will open and stay open, and the area of the opening will not decrease by more than 10%.	EuroCO meets B 300 (300°C for 30 minutes).

FEATURES & BENEFITS

Wide range of applications -

EuroCO is classed as a dual purpose ventilator, providing both day to day and smoke control ventilation. Polycarbonate and glass versions allow the entry of natural daylight. EuroCO is also often used as a termination piece for large ducted or air handling systems. There are pneumatic, electronic or hand controls and a wide range of louvre types, accessories and finishes.

High performance - EuroCO is aerodynamically efficient and has a high resistance to weather.

Proven performance - EuroCO has been exhaustively tested and certified to EN 12101-2: 2003 in accredited third party test laboratories. **Easy to install** - EuroCO is delivered fully assembled to site and may be installed at any angle from the horizontal to the vertical. It has a wide range of base profiles to suit all sheeting, curb or glazing applications.

FCO slimline flanged option -

The alternative FCO ventilator has a variable flange designed for unobtrusive vertical installation into curtain walling, glazing or prepared openings.

Weathered ventilation - EuroCO can be installed onto a Colt Weatherlite ventilated upstand module for natural ventilation irrespective of weather conditions. **Durable** - EuroCO is manufactured from tough, corrosion resistant aluminium, alloy, grade 3005 in accordance with EN573-3, with stainless steel fixings. Louvres pivot on double nylon UV- resistant bearings.

Quality of manufacture -

EuroCO is manufactured in the UK under the BS EN 9001 quality standard. Each unit is given a functional test before despatch.

Low maintenance - EuroCO units have very low maintenance requirements.

Design service - Colt provides a preorder design service. Please contact Colt for more information relating to the application, specification, installation or servicing of EuroCO.

THE COLT PACKAGE

Colt Group Ltd offers the following services:

- Scheme design of all types of Smoke and Heat Exhaust Ventilation Systems (SHEVS)
- Scheme design of pressurisation systems
- Scheme design of smoke containment systems
- Provision of performance specifications
- Project management
- Supply, installation, commissioning and maintenance of systems, including all necessary controls, which will be designed to interface with others' control systems.

Other reasons to choose Colt:

- Colt Smoke Control systems are suited to both commercial and industrial buildings, and may be adapted to suit most architectural requirements.
- Over the years Colt has funded a large proportion of the research into smoke control, and its representatives maintain an unparalleled level of technical expertise.
- Colt's in-house research and development capability ensures that Colt smoke control systems are designed, tested and updated by Colt to meet or exceed relevant legislation and standards.
- The majority of Colt's Smoke Control systems are manufactured in the UK under BS EN ISO 9001:2000 and BS EN ISO 14001:2004.

COLT SERVICE

Part of the Colt Group of companies, Colt Service offers a comprehensive range of maintenance packages incorporating the maintenance and repair of all building services equipment including non Colt products.

Colt Service provides a 24 hour, 365 day emergency cover as standard.

MAINTENANCE

Maintenance of a smoke control system is essential. Regular maintenance protects your investment and brings peace of mind that the system will operate effectively in an emergency.

The British Standard BS 9999: 2008 recommends that smoke control systems should be serviced at least once a year and tested weekly.

